Informal document GRPE-90-35 90th GRPE, 8 – 12 January 2024 Agenda item 12

Status Report of the VIAQ (Vehicle Interior Air Quality) Informal Working Group

Geneva, 8 – 12 January, 2024

Chair: Andrey KOZLOV, Russian Federation

Co-Chair: Inji PARK, The Republic of Korea

Secretary: Andreas WEHRMEIER, BMW

ToR for the Third Stage

Terms of reference and rules of procedure for the IWG on Vehicle Interior Air Quality

Background. The group considered the inclusion in the scope of interior air pollutants from outside sources as a possible extension of the mandate at third stage. As an extension of the existing Mutual Resolution on VIAQ, this will take into account not only interior air emissions generated from interior materials and exhaust gases from the vehicle entering into the cabin but also outside air pollution sources. The list of outside air pollutions could include CO, NO, NO₂, SO₂, O₃ volatile organic compounds (VOC), aldehydes, aromatic and aliphatic hydrocarbons, particulate number (PN) and mass (PM) and microbiological substances, e.g. allergens, fungi, bacteria and viruses. As an extension of the existing Mutual Resolution on VIAQ, this will take into account not only interior air quality but also the air cleaning efficiency of the vehicle air handling & treatment system.

Objective. This proposal expands on the issues of the vehicle interior air quality, addressing outside air pollutants entering into the vehicle cabin and the interior air cleaning efficiency, to develop a test procedure in a recommendation by including Part 4 in the Mutual Resolution No. 3.

Scope and work items. Outside air pollutants entering into the vehicle cabin and their cleaning efficiencies

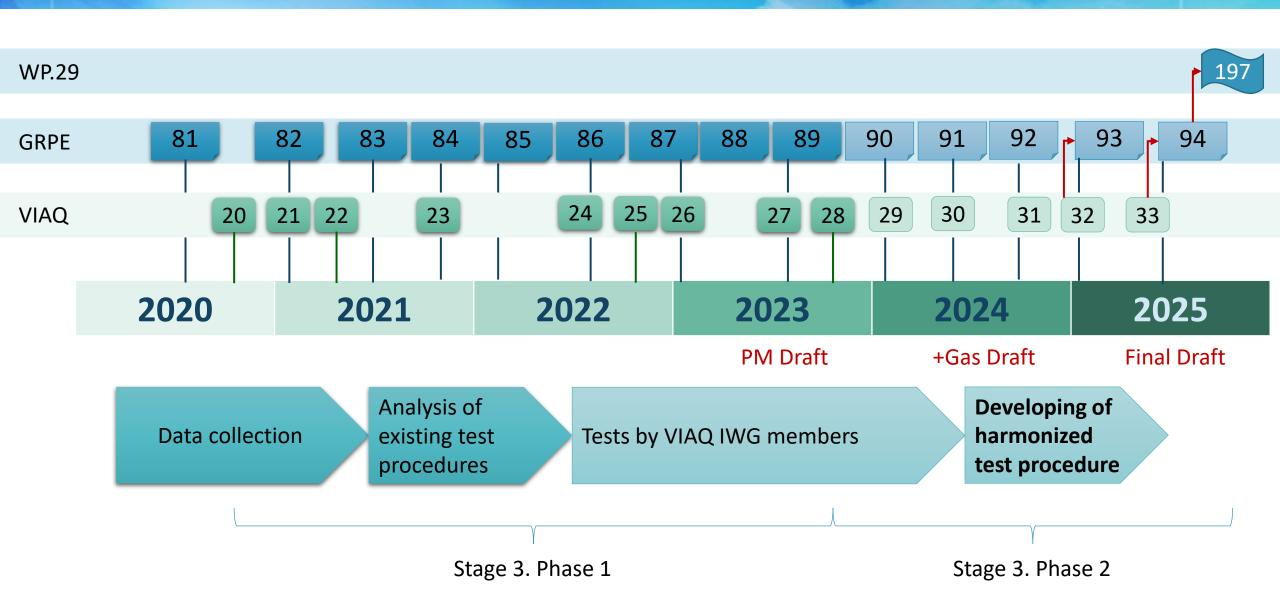
- (a) Collect the information and research data on relevant air pollutants and similar issues, and understand the current regulatory requirements with respect to vehicle interior air quality in different markets.
- (b) Review, assess and develop new test procedures suitable for the measurement methods of air pollutants entering into the vehicle cabin and their cleaning efficiencies (including test modes, sample collection methods and analysis methods, etc.)
- (c) Discuss the potential of air pollutants in the vehicle interior air with toxicologists.
- (d) Develop a draft for test procedures in a recommendation.

Vehicle Interior Air Quality
Informal Working Group

> 28th VIAQ IWG Meeting

- On-line meeting, 9th November, 2023
- Half a day

Timeline



Information presented 28th meeting

Company	Presenter Name	Document Title	Document No.
KATRI Green NCAP	SungChul Seo	Analysis of Particles and gaseous pollutants measured in real road driving	VIAQ-28-04
Donny Detoxicology	Albert Donnay	Rethinking Carbon Monoxide inside Motor Vehicles	VIAQ-28-05
ESTACA	Nadir Hafs	Influence of tube length and type on mass concentration of fine particles with and without air flow around the probe	VIAQ-28-06
NAMI	Zinaida Bulycheva	Tendences of the content of nitrogen oxide and dioxide in the car interior air and the environment when operating on city highways during the "summer-autumn" season	VIAQ-28-07
Airlib Inc.	Herve Borrel	Map based real-time car service for reduction of in-cabin pollution	VIAQ-28-08
ARAI	Moqtik Bawase	Meteorological Data For India and for Pune Maharashtra	VIAQ-28-11

Discussion of working items

The items

- Vehicle Category
- Criteria for excluding a vehicle from tests 10. Measurement Methods
- Test Vehicle age/millage
- Meteorological Conditions
- **Test Conditions**
- Sampling Points/Sampling Lines
- Ambient air concentration level (PM_{2.5})
- Cabin air filter age

- PM and gas components to be Measured
- 11. Test equipment requirements
- 12. Gas Analysers Calibration
- 13. Test Modes
- 14. HVAC Modes
- 15. Test Procedure
- 16. Test Protocol

Draft document (<u>VIAQ-27-04</u>) and Template for comments (<u>VIAQ-27-05</u>) were sent to all VIAQ IWG members

We received comments from members (VIAQ-27-08):

- OICA
- CLEPA; Europe
- Palas; Germany
- MANN+HUMMEL GMBH; Germany
- Donnay Detoxicology LLC (DD); USA

In total about 80 comments

Draft of Part IV of M.R.3 on VIAQ

Draft document (GRPE-89-26) was presented on 89th session of GRPE

Contents

- 1. Purpose
- 2. Scope and application
- 3. Definitions
- 4. Abbreviations
- 5. General provisions
- 6. Normative references
- 7. Requirements for the test vehicle
- 8. Requirements for the test apparatus, instrument and equipment
- 9. Test procedure, test mode, and test conditions
- 10. Calculation, presentation of results, precision and uncertainty
- 11. Performance characteristics
- 12. Quality assurance/quality control

Annex 7. Test report of emissions entering to the vehicle cabin with outside air pollutants and the interior air cleaning efficiency

This Draft document was updated on the base of 27th meeting decisions (see VIAQ-28-09)

Target: to check draft procedure for consistency, repeatability, reproducibility and accuracy in different laboratories and different conditions

Tasks are to check:

- 1. Test procedure clarity and consistency
- 2. Repeatability and reproducibility of test results in different laboratories and different ambient, driving and air pollution level conditions
- 3. Test equipment requirements and applicability
- 4. Reliability of measurements (test methodology allows to achieve reliable results)

As a result: to revise test procedure according to obtained checking results

Informal Working Group

Proposals for Organizing of Interlaboratory Tests

I stage

To carry out tests of different cars in different countries in different conditions to check firs of all test methodology clarity and consistency and repeatability of test results INSIDE THE SAME LABORATORY

Time schedule: June – October 2023

II stage

To carry out tests of the same cars in different countries to check firs of all reproducibility of test results obtained IN DIFFERENT LABORATORIES

Time schedule: April – October 2024

Proposals for Organizing of Interlaboratory Tests

Possible participants:

- KATRI (Korea)
- ESTACA/UTAC (France)
- NAMI (Russian Federation)
- OICA (BMW)
- CLEPA

Reporting:

Test results and comments to improve the test procedure could be reported to the VIAQ informal working group

Tests carried out by VIAQ members

I. Analysis of Particles and gaseous pollutants measured in real road driving KATRI (Korea)

VIAQ-28-04

II. Tendences of the content of nitrogen oxide and dioxide in the car interior air and the environment when operating on city highways during the "summer-autumn" season

NAMI (Russian Federation)

VIAQ-28-07





Test Vehicle

Vehicle information used for the test

Difficulties in securing new vehicles with a range of 3,000 ~ 15,000 km.
Four types of powertrains(GSL, DSL, HEV, EV) were used for the test



4 Measurement Setup

In-vehicle equipment installation

III. Test setup

- Two units each of equipment equipment for simultaneous measurement of indoor and outdoor air(PM25, PN, NOx).
- Two power banks for power supply to the equipment.
- ☑ Data measured every second are merged through the program.
- The outdoor air inlet and vent line are secured through the back seat window on the driver's side.

Equipment installation in the vehicle

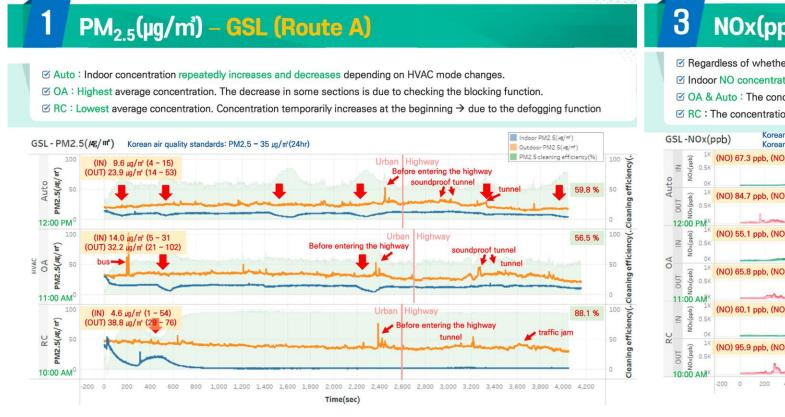




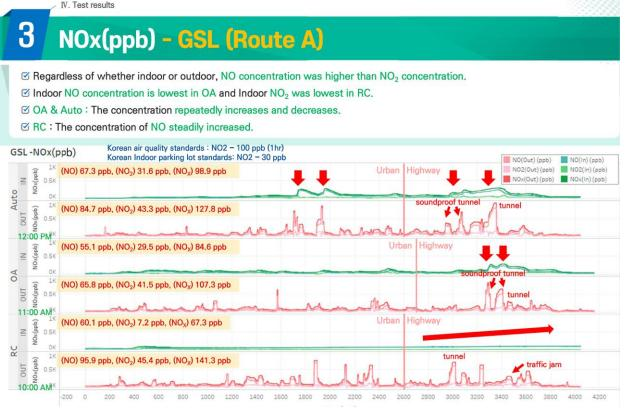
4 Measurement Setup

Equipment detailed specifications

Item	TSI DUSTTRAK	TSI OPS	Serinus 40
	The same of the sa	E CONTRACTOR OF THE PARTY OF TH	Social Control of the second o
Taget substance	Particle	Particle size	NO, NO ₂ , NOx
Measureme nt principle	90° light scattering	120° light scattering	Chemiluminescence
Range	0.001 ~ 400 mg/m³	Particle: $\sim 3,000$ particles/cm³ Mass: $0.001 \sim 275,000 \mu g/m³$	0 ~ 20 ppm
Flow Rate	3.0 L/min	1.0 L/min	0.6 L/min



IV. Test results



1 Conclusion

V. Next steps

$PM_{2.5}$

- Indoor concentration repeatedly increases and decreases depending on HVAC changes in 'Auto' mode.
- ✓ Generally showing low average concentrations in RC.
- ✓ Conversely, in EV vehicles, OA mode showed the lowest average concentration, so additional tests and analysis are needed.

...

Particle Numbers

- ✓ Small size particles less than ⟩
 1.0

 µm were mainly observed rather than large size particles.
- ✓ In the DSL test, in which the outdoor PM_{2.5} Conc. was low, the PN cleaning efficiency was high. So, the outdoor PM_{2.5} Conc. on the test day may affect to results.

NO, NO₂, NO_X

- ☑ Regardless of whether indoor or outdoor, NO concentration was higher than NO₂ concentration.
- ✓ In DSL and GSL test, NO concentration continued to increase slightly in RC mode.
- ✓ The increase in indoor NOx concentration due to the increase in outdoor NOx concentration is not immediate.

II. Tendences of the content of nitrogen oxide and dioxide in the car interior air and the environment when operating on city highways during the "summer-autumn" season

Test objects











- 1. Lada Granta petrol
- 2. Nissan Pathfinder diesel
- 3. Volkswagen Tiguan diesel
- 4. Hyundai Ioniq electric
- 5. Sampling line for outer air

Test equipment



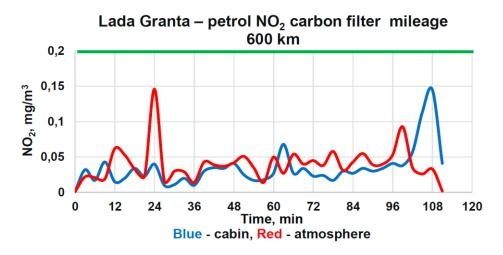
Two gas analyzers R-310 with chemiluminescent detector for measuring NO and NO2 Location in the cabin of tested car

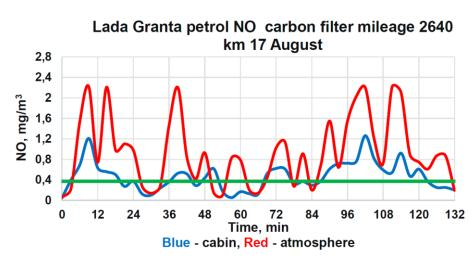


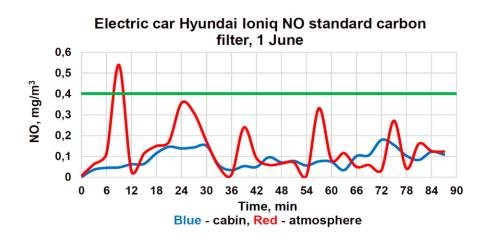


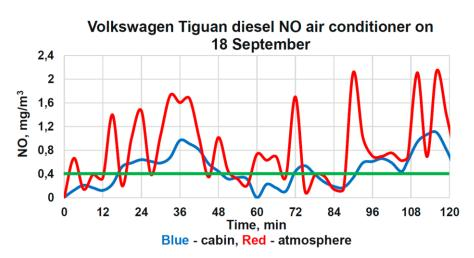
Vbox 3i Racelogic LTD for measuring distance, time, speed

II. Tendences of the content of nitrogen oxide and dioxide in the car interior air and the environment when operating on city highways during the "summer-autumn" season









II. Tendences of the content of nitrogen oxide and dioxide in the car interior air and the environment when operating on city highways during the "summer-autumn" season

Conclusions -NAMI-

- 1. Four cars with petrol, electric and diesel were tested according to a developed, approved driving cycle under heavy traffic conditions in season "summer-autumn".
- 2. Test results have not depended on the seasons.
- 3. Significant amounts of NO and NO₂, were detected in cabin air at the level of 0.5...2.0 of limit value.
- 4. The concentrations of NO and NO₂ measured in the cabin air of the test vehicles in a clean atmosphere were practically equal to zero.
- 5. Electric car with zero emissions, is not safe for passengers and driver, since the content of pollutants (NO₂ and NO) in the car cabins was the same as at the car cabins with other types of powertrains (petrol, diesel): 0.5...2.0 of limit value and sometimes was higher than in the outside air.
- 6.It is necessary to include NO together with NO_2 to the list of test substances because the mechanism of their influence on the human body is different and cumulative effect of both oxides is possible inside the cabin:
 - NO affects the hematopoietic system;
 - NO₂ affects the respiratory system.

Working Item	Tasks
5. Test Conditions	Finalize urban speed limit (now 60 km/h; proposed 50 km/h)
6. Sampling Points/Sampling Lines	Investigate the influence of sampling line length to PM measurement accuracy
7. Ambient air concentration level	The group need to set background levels to all measured components (regarding item 9) PM _{2.5} background concentration level agreed
8. Cabin air filter age	Define artificial filter aging procedure
9. PM and gas components to be Measured	Nitrogen Oxide inclusion to the scope have to be discussed
11. Test equipment requirements	Finalize specification for test equipment
14. HVAC Modes	Finalize HVAC modes for test procedure (proposed to add mode with recirculation ON)

> 29th VIAQ IWG Meeting (TBD)

- On-line, 7th February, 2024
- Half a day

> 30th VIAQ IWG Meeting (TBD)

- Geneva, Switzerland, May, 2024 (during 91th GRPE session 21-24 of May)
- One day