





National and Municipal Social Programs in Georgia



Methodology



Three types of programs reviewed


- Food programs
- Energy Programs
- Cash Support

• Programs reviewed on two levels


- National
- Municipal (Tbilisi, Rustavi, Kutaisi, Poti, Batumi)

• Source of information

- Social Services Agency (SSA)
- Program budgets and their respective annexes
- Consultations with target municipalities
- Observed indicators (2019 2022)
 - Program budgets
 - Number of beneficiaries
 - Share of programs in overall municipal budget and among social support programs
 - Changes in programs during crisis (COVID-19, Invasion of Ukraine)



Main Findings



Program Planning:


- Municipal programs have the role of "additional support" to national programs
- Municipalities actively use databases of SSA to identify pool of potential beneficiaries and plan own programs
- Dining programs are planned based on nutritional norms and support received by beneficiaries is "neutral" to changing prices
- Municipal programs are normally long-term programs, while crisis support is provided using Mayor's reserve funds

Informing Beneficiaries:


- Municipalities primarily use "word of mouth" approach, both to design programs and spread the word
- Social networks and regional TV channels are also used for spreading information, however vulnerable beneficiaries might not have access

Use of electronic systems:

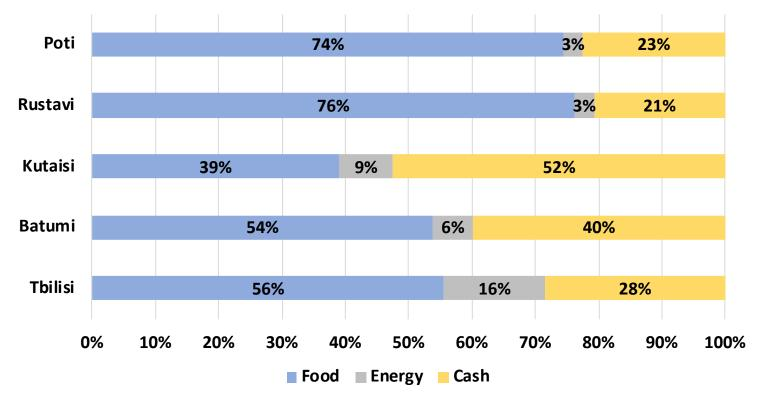
- Electronic systems used by municipalities are mainly provided by MSDA, that integrate software for circulation of documentation, as well as GIS systems for mapping.
- MSDA software allows to unify the information about a single beneficiary. However, access is limited for local population.
- There are no online portals to apply for social support




Main Findings




Shares of selected programs by categories in 2023



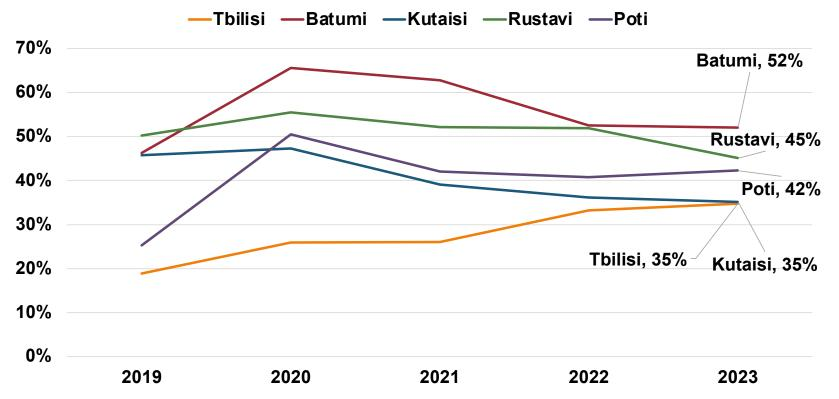
- Energy programs are least prioritised in municipalities
- Food programs have largest share, but this is mostly financing of free dining
- Cash programs dominate targeted assistance that supplements SSA programs




Main Findings








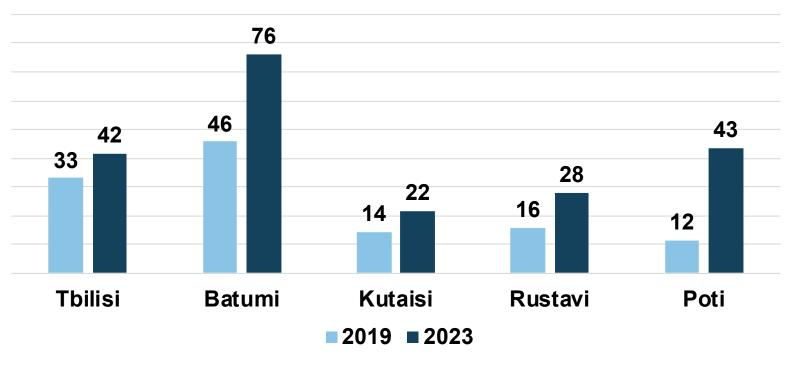
- Shares of selected cash, energy and food programs in total social program budget in 2023 vary between 30% - 50%
- Over the past 5 years we observe convergence of shares among municipalities




Main Findings




Per capita spending on selected social programs (GEL)



- Per capita spending is increasing in all municipalities
- In all municipalities except Tbilisi, per capita spending on selected programs was increasing faster (average 20%) than inflation (average annual inflation 7.9%)




Recommendations



- 1. <u>Introduce systematized methodology for flexible, evidence-based</u> program planning and implementation:
 - Methodology for identification of needs and assessment of effectiveness of programs can help addressing medium and longterm food and energy needs
 - Specific methodology can help better identify emerging needs and allow adaptability to changing economic circumstances
 - Use SMART approach to formulate program objectives

Use multi-criteria approach to assess effectiveness of programs

- 2. <u>Introduce economic measures in program design to adapt to</u> <u>changing circumstances (emerging crisis)</u>
 - Linking support programs to energy and food price measures to increase efficiency of programs
- 3. <u>Enhance use of electronic systems for engagement of beneficiaries:</u>
 - Development of web-based application portals could increase transparency, help with better data management and analysis
 - In addition to existing efforts actively using web-based platforms and social networks for informing beneficiaries and helping them apply for support



Α	nn	ex

1:++:

Ť:ŤŤ:Ť				ø	Å	*	ń	&	÷	AB10	00	Ø	×	<u></u>	×	*
--------	--	--	--	---	---	---	---	---	---	------	----	---	---	---------	---	---

A 6


÷

♣


ñÍ

ø


∞ 🐼 🗯 🖆 🎕




National Programs



- National Programs are oriented at providing cash support to different vulnerable groups
- Largest cash support program is targeted social assistance (TSA)
- Other cash programs include cash subsidies for improving living conditions of specific groups, such as veterans, IDPs, etc.
- SSA also has electricity subsidy program:
 - ➢ for people living in settlements that have high mountain status (GEL 13.4 mln. in 2022)
 - ➢ for large families (GEL 602 thousand in 2022)
 - Short-term program to cover increased cost of electricity from January to October 2022 (GEL 12 mln.)
- SSA does not have any programs for providing natural gas or heating
- SSA does not run any food program



Municipal Programs



• Majority of Municipal Food programs are similar:

\checkmark Free dining programs are in all municipalities

- ✓ In some instances child food support programs are implemented in partnership with donors
- ✓ Food vouchers, or other similar programs are not implemented
- Majority of municipal energy programs are:

$\checkmark\,$ Oriented at financing of utilities

- ✓ In some occasions, programs support provision of energy infrastructure (connection to gas network) to vulnerable groups, however these programs do not provide further support for affordability of energy use.
- Majority of municipal social programs are oriented at supporting specific vulnerable groups with cash, that can be used for food and energy needs.
- Most municipalities use Mayor's reserve fund for crisis response