

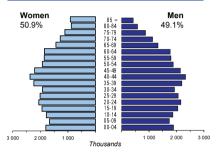
UNITED KINGDOM

Capital (population, 2001)	London (8 278 251)
Two largest cities	Manchester (2 244 931)
	Liverpool (816 216)
Area (km²)	242 910
Total population, 2009	61 801 570
Population density (per km2)	, 2009 254
Official languages	English
Date joined UN	24 October 1945
National currency	Pound sterling (GBP)
National statistical office	

Office for National Statistics http://www.statistics.gov.uk/

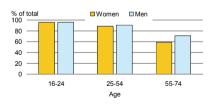
Tittp://www.statistics.gov.ui

Population by age, 2008



Life expectancy (in years), 2007	at birth	at 65
Women	82	20
Men	78	18
Total fertility rate, 2007 average number of children per woman		1.9
Adolescent fertility rate, 2008 number of live births per 1000 women aged 15-19		26
Mean age of women at birth of first child, 2006 age in years		30.0

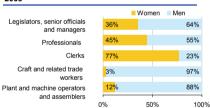
Computer use by age and sex, 2009





" «A.	
Women in the labour force, 2009 percentage of total for both sexes	46%
Gender pay gap monthly earnings hourly wage, 2008	 21%
Women in part-time employment, 2009 percentage of total of women employed	42%
Female tertiary students, 2007 percentage of total for both sexes	57%
Women victims of homicide, 2005 percentage of total for both sexes	33%
Women researchers percentage of total for both sexes	

Women and men in selected occupation groups, 2009



Women and men in public life

		Women	Men
Government ministers, 2006	20%		80%
Members of parliament, 2010	22%		78%
Judges, 2006	20%		80%
		-	
	0%	50%	100

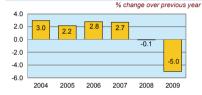


UNITED KINGDOM

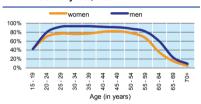
	2000	2005	2006	2007	2008	2009
Employment (% change over previous year)	1.2	1.0	0.9	0.7	0.7	-1.6
Unemployment rate (%)	5.4	4.8	5.4	5.3	5.6	7.6
Youth unemployment rate (%)	12.2	12.8	14.0	14.3	15.0	19.1
% of CDP						

	76 UI GDF
Exports of goods and services, 2009	27.7
Imports of goods and services, 2009	30.1
External trade balance, 2009	-2.4
Gross External Debt, 2009	429.3

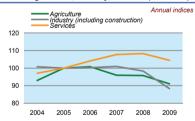
Real GDP growth rate



Economic activity rate, 2009



GDP in agriculture, industry, services (2005=100)



Forest resources

percentage of land area	11.8
Road accidents	
Persons injured	
in road accidents, 2009 Persons killed	231 913
in road accidents, 2009	2 337

GDP at current prices

millions of US Dollars, PPP, 2009	2 178 100
millions of GBP, 2009	1 392 630

GDP at current prices, per capita

US Dollars, PPP, 2009	35 249
GBP, 2009	22 537

Final consumption expenditure at current prices, per capita

US Dollars, PPP, 2009 Purchasing Power Parity (PPP)

GRP ner LISD LIS=1 2009	0.639

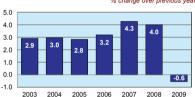
Exchange rate

Annual average, GBP per USD, 2009 0.640

Consumer price index

% change over previous year

31 283



GDP by major sectors, 2009

Employment in major sectors, 2009



■ Agriculture, hunting & forestry; fishing (ISIC A-B)

■ Industry, including energy (ISIC C-E)

Construction (ISIC F)

■Wholesale & retail trade, repairs; hotels & restaurants; transport & communications (ISIC G-I)

Financial intermediation; real estate, renting & business

activities (ISIC J-K)

■ Other service activities (ISIC L-P)

Transport infrastructure

Railways total length in kilometres , 2007 15 814 Motorways total length in kilometres, 2007 3 559

