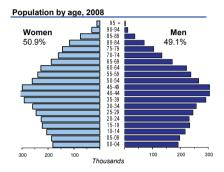


SWITZERLAND

Capital (population, 2008	3)	Berne (345 405)
Two largest cities		Zurich (1 121 711)
		Geneva (500 354)
Area (km²)		41 285
Total population, 2008		7 647 675
Population density (per l	km2), 2008	185
Official languages	German, Fre	nch, Italian, Romansch
Date joined UN		10 September 2002
National currency		Swiss franc (CHF)
National statistical office		

Swiss Federal Statistical Office

http://www.bfs.admin.ch/



Life expectancy (in years), 2008	at birth	at 65
Women	85	22
Men	80	19
Total fertility rate, 2008 average number of children per woman		1.5
Adolescent fertility rate, 2008 number of live births per 1000 women aged	15-19	4
Mean age of women at birth of first chil age in years	d, 2005	29.5

Computer use by age and sex

% of 100	total	Women	□Men	
80		Data		
60 40		not		
20		availak	ole	
0				
	16-24	25-54		55-74
		Age		

Time: UTC + 1h



Women in the labour force, 2009 percentage of total for both sexes	46%
Gender pay gap	
monthly earnings	
hourly wage, 2008	18%
Women in part-time employment, 2009 percentage of total of women employed	59%
Female tertiary students, 2007 percentage of total for both sexes	49%
Women victims of homicide, 2008 percentage of total for both sexes	39%
Women researchers, 2004 percentage of total for both sexes	27%

Women and men in selected occupation groups, 2009



Women and men in public life

		Wom	en	Men		
Government ministers, 2008	43%				57%	
Members of parliament, 2010	29%				71%	
Judges, 2000	31%				69%	
	0%	,	50%		10	20/
'	U%		00%		101	J%

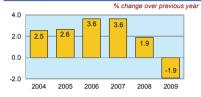


SWITZERLAND

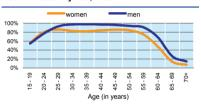
	2000	2005	2006	2007	2008	2009
Employment (% change over previous year)	1.0	0.4	2.3	2.8	1.9	0.9
Unemployment rate (%)	2.6	4.4	4.0	3.6	3.5	4.4
Youth unemployment rate (%)	5.0	8.8	7.7	7.1	7.0	8.2
% of CDP						

	76 UI GDF
Exports of goods and services, 2009	51.7
Imports of goods and services, 2009	40.7
External trade balance, 2009	10.9
Gross External Debt, 2009	245.9

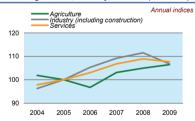
Real GDP growth rate



Economic activity rate, 2009



GDP in agriculture, industry, services (2005=100)



Forest resources

Area of Forest percentage of land area	30.5
Road accidents	
Persons injured	
in road accidents, 2009 Persons killed	25 479
in road accidents, 2009	349

GDP at current prices

D. at carront prices	
millions of US Dollars, PPP, 2009	351 120
millions of CHF, 2009	535 282

GDP at current prices, per capita

US Dollars, PPP, 2009	45 353
CHF, 2009	69 140

Final consumption expenditure at current prices, per capita

US Dollars, PPP, 2009 Purchasing Power Parity (PPP)

dicitability (111)	
CHF per USD, US=1, 2009	1.525

Exchange rate

Annual average, CHF per USD, 2009 1.086

Consumer price index

% change over previous year 3.0 2.0 1 0 0.0 -0.5

2003 GDP by major sectors, 2009

-1.0

2008 **Employment in** major sectors, 2008

2009

31 443



2004 2005 2006 2007



- Agriculture, hunting & forestry; fishing (ISIC A-B)
- Industry, including energy (ISIC C-E)
- Construction (ISIC F)
- ■Wholesale & retail trade, repairs; hotels & restaurants; Transport & communications (ISIC G-I)

 Financial intermediation; (ISIC G-I)

 Financial intermediation; real estate, renting & business activities (ISIC J-K)

 Other service activities (ISIC L-P)

Transport infrastructure

Railwavs

total length in kilometres , 2002	5 159
Motorways	
total length in kilometres, 2002	1 341

