

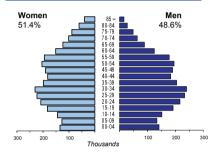
# SLOVAKIA

Capital (population, 2008)	Bratislava (428 791)
Two largest cities	Kosice (233 659)
	Presov (91 273)
Area (km²)	49 012
Total population, 2009	5 418 590
Population density (per km2), 2009	111
Official languages	Slovak
Date joined UN	19 January 1993
National currency	Euro (EUR)
National statistical office	

National statistical office

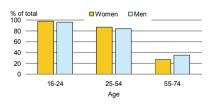
Statistical Office of the Slovak Republic http://www.statistics.sk/

## Population by age, 2009



Life expectancy (in years), 2008	at birth	at 65
Women	79	18
Men	71	14
Total fertility rate, 2008 average number of children per woman		1.3
Adolescent fertility rate, 2008 number of live births per 1000 women aged	21	
Mean age of women at birth of first child, 2008 age in years		26.6

#### Computer use by age and sex, 2009







Women in the labour force, 2009 percentage of total for both sexes	44%
Gender pay gap monthly earnings hourly wage, 2008	 21%
Women in part-time employment, 2009 percentage of total of women employed	5%
Female tertiary students, 2007 percentage of total for both sexes	60%
Women victims of homicide, 2008 percentage of total for both sexes	26%
Women researchers, 2008	42%

## Women and men in selected occupation groups, 2009



#### Women and men in public life

	0%	50%	100%
Judges		n.a.	
Members of parliament, 2010	15%		85%
Government ministers, 2008	<mark>6</mark> %		94%



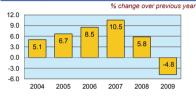
Women Men

## SLOVAKIA

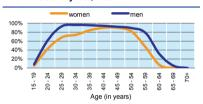
	2000	2005	2006	2007	2008	2009
Employment (% change over previous year)	-2.0	1.4	2.3	2.1	2.8	-2.4
Unemployment rate (%)	18.8	16.3	13.4	11.1	9.5	12.0
Youth unemployment rate (%)	36.9	30.1	26.6	20.3	19.0	27.3
% of CDP						

	76 UI GDI
Exports of goods and services, 2009	70.6
Imports of goods and services, 2009	71.0
External trade balance, 2009	-0.4
Gross External Debt, 2009	75.1

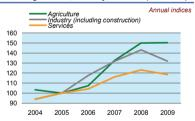
## Real GDP growth rate



#### Economic activity rate, 2009



## GDP in agriculture, industry, services (2005=100)



#### Forest resources

Area of Forest percentage of land area	40.2
Road accidents	
Persons injured	
in road accidents, 2009 Persons killed	8 881
in road accidents, 2009	347

## GDP at current prices

millions of US Dollars, PPP, 2009	124 438
millions of EUR, 2009	63 051
SDP at current prices, per capita	

## G

US Dollars, PPP, 2009	22 968
EUR, 2009	11 638
Final consumption expenditure at current prices,	per capita

## Purchasing Power Parity (PPP)

US Dollars, PPP, 2009

Ü	, ,	,	
EUR per USD,	US=1, 2009		0.507

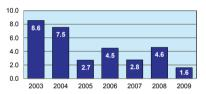
#### Exchange rate

Annual average, EUR per USD, 2009 0.719

#### Consumer price index

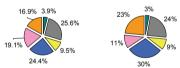
% change over previous year

18 582



#### GDP by major sectors, 2009

## **Employment in** major sectors, 2009



■ Agriculture, hunting & forestry; fishing (ISIC A-B)

■ Industry, including energy (ISIC C-E)

□ Construction (ISIC F)

■ Wholesale & retail trade, repairs; hotels & restaurants;

transport & communications (ISIC G-I)

Financial intermediation; real estate, renting & business

activities (ISIC J-K)

■ Other service activities (ISIC L-P)

#### Transport infrastructure

#### Railways total length in kilometres , 2008 3 623 Motorways total length in kilometres, 2008 384

