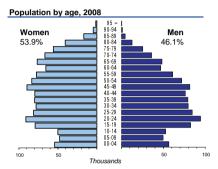
# LATVIA

Capital (population, 2008)	Riga (715 194)	
Two largest cities	Daugavpils (105 407)	
	n.a.	
Area (km²)	64 589	
Total population, 2008	2 266 094	
Population density (per km2), 2	008 35	
Official languages	Latvian	
Date joined UN	17 September 1991	
National currency	Latvian lats (LVL)	
National statistical office		

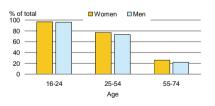
Central Statistical Bureau of Latvia

http://www.csb.lv/



Life expectancy (in years), 2008	at birth	at 65
Women	78	18
Men	67	13
Total fertility rate, 2008 average number of children per woman		1.4
Adolescent fertility rate, 2008 number of live births per 1000 women aged	24	
Mean age of women at birth of first chil age in years	25.6	

#### Computer use by age and sex, 2009



#### Time: UTC + 2h



Women in the labour force, 2009 percentage of total for both sexes	49%
Gender pay gap	
monthly earnings, 2008	15%
hourly wage, 2008	13%
Women in part-time employment, 2009 percentage of total of women employed	10%
Female tertiary students, 2007 percentage of total for both sexes	64%
Women victims of homicide, 2002 percentage of total for both sexes	33%
Women researchers, 2007	52%

## Women and men in selected occupation groups, 2009



Women and men in public life

	1	Women	Men	1
Government ministers, 2008	219	6		79%
Members of parliament, 2010	229	6		78%
Judges, 2008	749	6		26%
-	-	-		
	0%	509	%	100

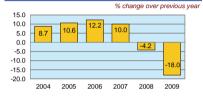


	2000	2005	2006	2007	2008	2009
Employment (% change over previous year)	-3.2	1.6	4.9	3.6	0.9	-13.6
Unemployment rate (%)	13.7	8.9	6.8	6.0	7.5	17.1
Youth unemployment rate (%)	21.4	13.6	12.2	10.7	13.1	33.6

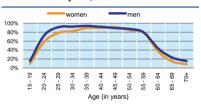
9/ of CDB

	76 UI GDF
Exports of goods and services, 2009	43.9
Imports of goods and services, 2009	45.4
External trade balance, 2009	-1.5
Gross External Debt, 2009	163.3

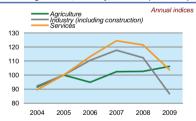
#### Real GDP growth rate



#### Economic activity rate, 2009



#### GDP in agriculture, industry, services (2005=100)



#### Forest resources

Area of Forest percentage of land area	48.7
Road accidents	
Persons injured	
in road accidents, 2009 Persons killed	4 184
in road accidents, 2009	254

#### GDP at current prices

millions of US Dollars, PPP, 2009	36 616
millions of LVL, 2009	13 083
GDP at current prices, per capita	

US Dollars, PPP, 2009	16 239
LVL, 2009	5 801
Final consumption expenditure at current prices.	per capita

### Purchasing Power Parity (PPP)

US Dollars, PPP, 2009

-	• .	,	
LVL per USD, US	=1, 2009		0.357

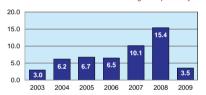
#### Exchange rate

Annual average, LVL per USD, 2009 0.511

#### Consumer price index

% change over previous year

13 182



#### GDP by major sectors, 2009

Employment in major sectors, 2009





- Agriculture, hunting & forestry; fishing (ISIC A-B)
- Industry, including energy (ISIC C-E)
- Construction (ISIC F)
- ■Wholesale & retail trade, repairs; hotels & restaurants; Transport & retail trade, replants; notets & restaurants; transport & communications (ISIC G-I)

  Financial intermediation; real estate, renting & business activities (ISIC J-K)

  Other service activities (ISIC L-P)

#### Transport infrastructure

### Railways

Nanways	
total length in kilometres, 2008	2 263
Motorways	

total length in kilometres, 2008