

# Youth emigration - combining administrative and survey data

#### Sigita Šulca

Senior Methodology Expert, Social Statistics Methodology Section of Social Statistics Department, CSB of Latvia; PhD student University of Latvia Faculty of Geography and Earth Sciences Department of Human Geography

Work Session on Migration Statistics, Geneva, Switzerland, 24-26 October 2018





- 1. Youth concept and definition
- 2. Data and methods
- 3. Profile of Latvian young emigrant

3.1. Demographic characterisation of atypical Latvianemigrant

3.2. Education and employment of emigrants

#### 4. Conclusions



## **Research aim**

To assess how accurately it is possible to determine the number of youth emigration flows and the number of young emigrants, as well as analysis of the geographic and socioeconomic profile using administrative data, surveys and other data sources.



#### **Research questions**

- How has the definition of "youth" changed?
- How many persons emigrated from different demographic and socio economic groups?
- What is the quality of administrative data for the assessment of socio-economic indicators?
- What are results of comparison of emigrants socio-economic profiles from administrative registers with survey indicators?



#### **Youth – concept and definition**

- Large proportion of twenty-year-olds are not only studying but have already acquired their first experience in labour market and have travelled and lived abroad more extensively than previous generations;
- > Youth period lasts longer;
- > Youth in Latvia thirteen to twenty-five;
- ➤ UN between fifteen to twenty-four;
- Youth proportion in Latvia, Europe and World



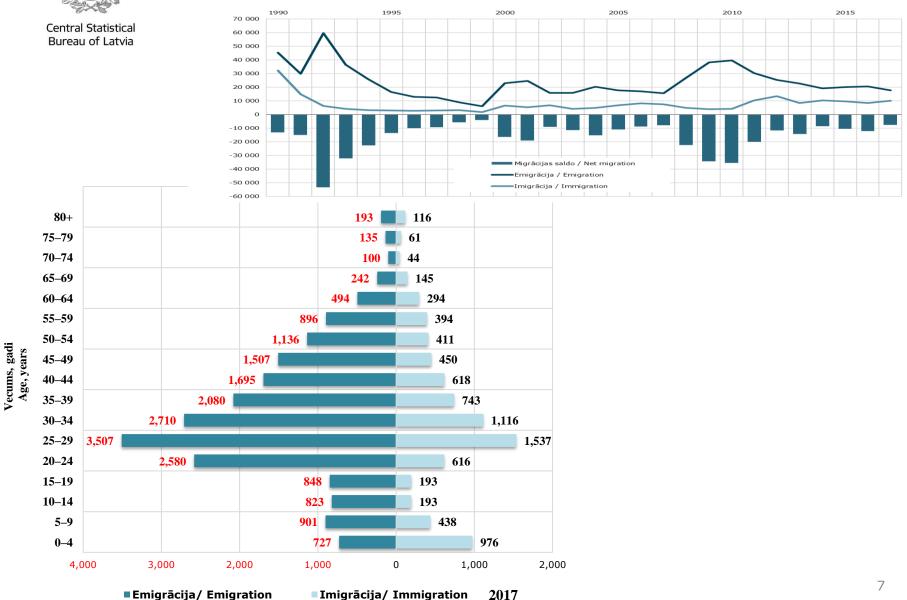
## **Data and methods**

Central Statistical Bureau of Latvia

- ➤ Emigrants of 2014 2016
- Data at individual level
- Combination from different data sources
  - Population Register of the Office of Citizenship and Migration Affairs
  - Ministry of Education and Science
  - 32 higher education institutions
  - State Revenue Service
  - State Employment Agency
  - Labor Force Survey (IV quarter 2015)
- Using SPSS exploratory data analysis and descriptive statistics



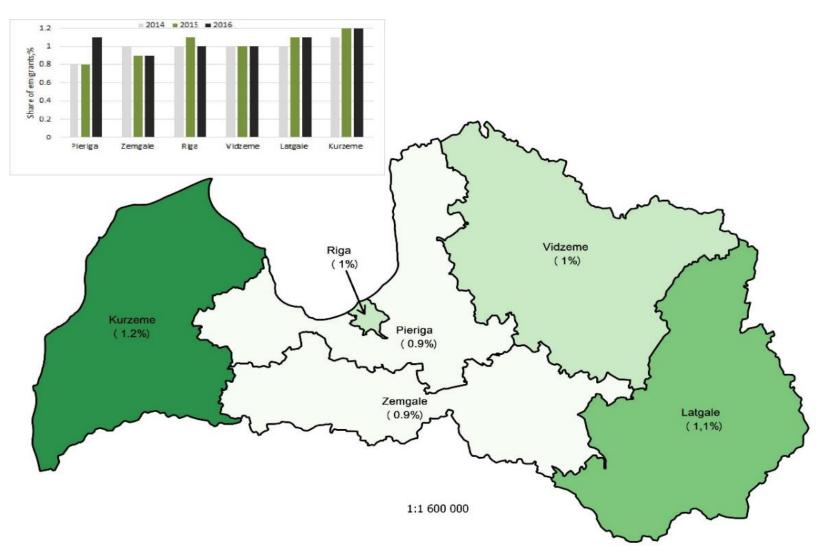
#### **Profile of Latvian young emigrant**





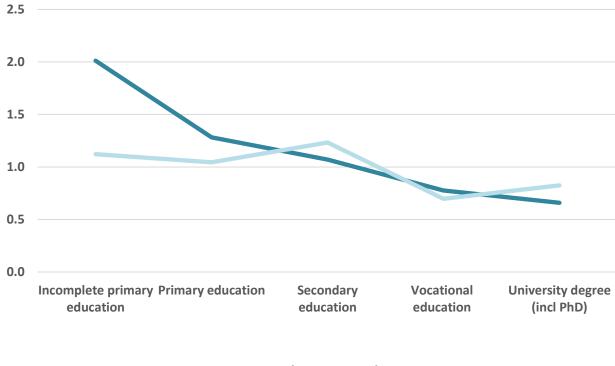
#### Demographic characterisation of a typical Latvian emigrant 2014 - 2016

Central Statistical Bureau of Latvia





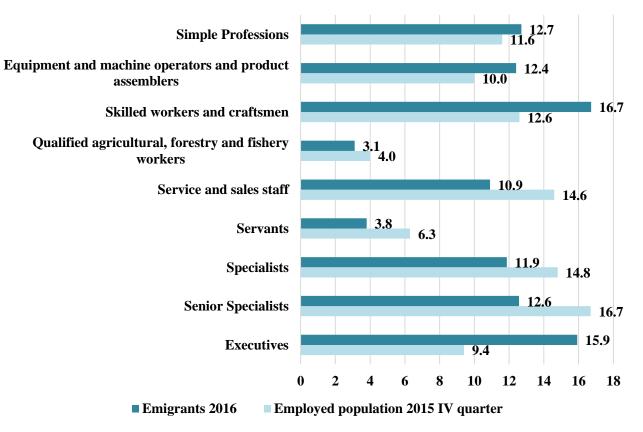
#### **Education of emigrants 2014 - 2016**



# **Employment of emigrants 2016**



Central Statistical Bureau of Latvia



Employed persons aged 15-64 by main occupational group, %



## Conclusions

- The definition of a youth has become distinct not only for geographical, cultural and social reasons. 40-years old have a lot features of young people;
- 2. The registry countries have high-quality administrative data to assess demographic profiles of emigrants. High priority (in relation 2021 Census) to have qualitative administrative data for assessment of socio-economic profiles;
- 3. Essential to organize surveys or to include in the existing surveys indicators that help to assess the status de jure of a person in the country and socio-economic indicators that are not in the registers;
- 4. A new population estimation method must be developed for Latvia.



Thank you for your attention!